Industrial Smart Welding Rover

Tanvir S. Nachare¹, Gaurav P. Makote², Saad Mahabari³, Yash Kattakdhond⁴, Ms. P.S. Mali⁵

^{1, 2} Dept of Automation & Robotics

⁵2Lecturer and Project Guide, Dept of Automation & Robotics ^{1, 2, 3, 4, 5} Sharad Institute of Technology Polytechnic Yadrav

Abstract- This project presents the design and development of an automated welding robot aimed at enhancing efficiency, precision, and safety in welding operations. The system consists of a programmable robotic arm equipped with a welding gripper, capable of performing a variety of welding tasks such as arc, MIG, or spot welding. Controlled via a microcontroller and programmed through Arduino IDE, the robot executes pre-defined welding paths with consistent quality, reducing human error and increasing productivity. The hardware setup includes Johnson motors for arm movement, a motor driver for control, and a 12V Li-Po battery for portable power, making it suitable for deployment in small- to medium-scale industries. The robot's flexibility allows it to adapt to different welding tasks and workpieces, ensuring high accuracy and repeatability. Safety is a key advantage, as it eliminates the need for human operators to perform hazardous tasks in high-temperature environments. Designed using SolidWorks for precision modeling and simulation, the system aims to be a low-cost, efficient alternative to existing industrial robotic welders. This welding robot is ideal for industries such as automotive manufacturing, metal fabrication, and construction, where automation can significantly reduce operational time and improve quality control in repetitive welding tasks.

Keywords- Welding Robot, Robotic Arm, Industrial Automation, Arduino, SolidWorks, Precision Welding, Safety, Metal Fabrication

I. INTRODUCTION

The **Industrial Smart Welding Rover** is an innovative mobile robotic platform designed to automate welding and other industrial operations in environments that are challenging, hazardous, or difficult to access. As industries increasingly shift towards automation to enhance efficiency, safety, and precision, there is a growing demand for intelligent systems capable of performing tasks with minimal human intervention. This project aims to address that need by integrating mobility, robotics, and intelligent sensing into a single compact system.

At the heart of the rover is a **3-axis robotic arm**, capable of performing welding and similar industrial tasks

with high precision. The arm's range of motion allows it to navigate complex geometries, making it suitable for working on irregular or hard-to-reach surfaces. The robotic arm mounted on a **rectangular rover chassis** equipped with **magnetic wheels**, enabling the entire system to adhere to and traverse metallic surfaces such as ship hulls, pipelines, or industrial frameworks. This feature expands its usability in sectors where vertical or inverted operations are often required.

To ensure optimal visibility and control, especially in poorly lit or enclosed spaces, the rover includes a **night vision camera**. This allows operators to remotely monitor the welding process and navigate the rover from a safe distance, further enhancing user safety. The combination of remote operation, mobility, and automated control makes this system especially valuable in high-risk environments, such as construction sites, refineries, and shipyards, where traditional manual welding can be dangerous and less efficient.

The rover is controlled using microcontroller-based systems, with programming handled via the **Arduino IDE**, and structural design and simulations performed using **SolidWorks**. Its compact size, portable power supply, and intelligent control make it a highly adaptable solution for a wide range of industrial applications.

What sets this project apart is its ability to combine **precision welding, real-time monitoring, and surface adaptability** in one system. Traditional robotic welders are usually stationary and confined to factory settings. In contrast, this rover can move across job sites, operate in real-world conditions, and adapt to different industrial scenarios without requiring large setups or fixed installations.

In summary, the **Industrial Smart Welding Rover** is a versatile, cost-effective, and intelligent solution that enhances the quality, safety, and efficiency of industrial operations through mobility, automation, and smart control systems.

II. LITERATURE REVIEW

The field of industrial welding has undergone a substantial transformation over the past few decades, driven by the rapid integration of automation, robotics, and intelligent systems. Traditional welding, once a labor-intensive and skilldependent process, has increasingly shifted towards robotic and semi-automated solutions that aim to improve precision, safety, and productivity. Several researchers have explored the evolution and significance of robotic welding systems in modern manufacturing. Studies emphasize the importance of robotic arms in achieving high-quality and consistent welds, especially in repetitive or hazardous environments where human performance may decline due to fatigue or exposure. Notably, the integration of multi-axis robotic arms has enabled complex joint geometries to be welded with greater control and repeatability. Literature also highlights the role of sensors and machine vision in facilitating adaptive welding, allowing robots to respond to changing conditions in real-time. Research conducted by various institutions has focused on how welding robots, equipped with vision systems and AIbased control algorithms, can detect seam variations, identify weld defects, and adjust parameters dynamically to maintain quality. This advancement reduces reliance on operator supervision and minimizes material waste.

In parallel, the mobility aspect of welding robots has become an area of growing interest. The development of mobile robotic platforms capable of navigating diverse industrial terrains, including vertical and overhead surfaces, has expanded the applicability of robotic welding beyond fixed installations. This has been particularly relevant in sectors like shipbuilding, aerospace, and construction, where large-scale or inaccessible structures require welding in variable orientations. In recent studies, mobile welding units with magnetic traction wheels have been explored for their ability to traverse metallic surfaces while maintaining stability during the welding operation. Magnetic mobility not only ensures adherence on ferrous surfaces but also allows the robot to weld in orientations previously unreachable by traditional systems. Furthermore, literature points to the integration of cameras, including night vision modules, to enhance situational awareness in low-light or remote conditions, providing operators with real-time feedback and control capabilities.

The emergence of portable and adaptive robotic welding solutions has also been aligned with the principles of Industry 4.0, wherein smart systems operate autonomously, communicate wirelessly, and contribute to a more interconnected industrial ecosystem. Research papers discuss how welding robots are becoming part of a larger digital

infrastructure, where data from welds is logged, analyzed, and used to improve system performance continuously. These innovations are supported by advancements in embedded electronics, microcontrollers like Arduino, and simulation environments such as SolidWorks, which facilitate rapid prototyping and design optimization. The literature also sheds light on how modern welding systems are being developed with an emphasis on cost-efficiency and modularity, allowing smaller industries to adopt automated solutions without the burden of heavy investment typically associated with high-end industrial robots. Despite the progress, authors agree that challenges such as path planning in dynamic environments, heat distortion control, and welding of dissimilar materials still present areas for future exploration.

Together, this body of literature underscores the need and potential for smart, mobile, and adaptive welding robots in industrial settings. It validates the direction of projects that seek to merge mobility, automation, and intelligence—like the Industrial Smart Welding Rover—offering evidence-based support for their design and anticipated impact.

III. METHODOLOGY

The development of the Industrial Smart Welding Rover follows a systematic and multi-phase methodology, combining mechanical design, embedded system integration, and robotic control. The project began with the conceptualization and design phase, during which the structural layout of the rover and the 3-axis robotic welding arm was modeled using SolidWorks. This 3D modeling process enabled precise simulation of joint movements, reachability, and workspace analysis, ensuring that the robot could operate effectively in industrial environments. The rectangular base of the rover was designed to accommodate essential hardware components, including motors, batteries, control boards, and the welding mechanism, while maintaining a low center of gravity for stability.

Following the design phase, the selection and procurement of hardware components were carried out. The robotic platform employs four Johnson motors to drive the magnetic wheels, which allow the rover to attach and move along metallic surfaces, including vertical and inclined planes. An Arduino Uno microcontroller serves as the central control unit, receiving input signals from a FlySky receiver and translating them into precise motor control via an L298N motor driver. The welding arm, capable of 3 degrees of freedom, is fitted with a welding gripper and is powered and controlled through servo motors interfaced with the Arduino. A 12V 2000mAh Li-Po battery provides power to the entire system, ensuring sufficient operation time for field deployment.

Software development and embedded programming were carried out using the Arduino IDE. Control logic was implemented to coordinate the movements of the rover and the welding arm, allowing operators to maneuver the robot remotely and position the arm with accuracy. The integration of a night vision camera on the front of the rover enhances situational awareness, especially in low-light industrial environments, and allows for real-time monitoring via an external display or recording system. Safety protocols, such as emergency stop functions and overcurrent protection, were also programmed into the system to prevent hardware damage and operational

The final phase involved assembly, calibration, and testing. Each joint of the robotic arm was tested for range of motion, torque efficiency, and responsiveness. The magnetic wheels were evaluated for grip strength and mobility on various metallic surfaces. Welding trials were conducted using test materials to validate alignment precision and the functionality of the gripper. Throughout this process, iterative improvements were made to both the hardware and software systems to enhance reliability, user control, and welding performance in a real-world industrial setting.

IV. RESEARCH & REQUIREMENT ANALYSIS

The initial phase of the project focused on extensive research and requirement analysis to identify the functional needs and existing gaps in industrial welding automation. The team studied current welding practices used in industries such as shipbuilding, automotive manufacturing, and structural fabrication. It was observed that most existing robotic welding systems are either fixed in place or involve expensive robotic arms that lack mobility and adaptability in complex or confined environments. Furthermore, these systems are often not viable for small and medium-sized industries due to high cost, complicated setup, and lack of flexibility.

To bridge this gap, the project set out to develop a cost-effective, mobile, and intelligent welding solution. Research was conducted on robotic arms with three degrees of freedom (3DOF) that are capable of performing basic welding and manipulation tasks, allowing for both vertical and horizontal welding. Mobility on metallic surfaces was another key area of focus, leading to the selection of magnetic wheels for traction on ferrous materials. Additionally, the requirement for nighttime or low-light operations led to the inclusion of a night vision camera.

On the electronics side, an Arduino Uno was selected for its ease of programming and compatibility with motor drivers and receivers. Power requirements, portability, user control, and safety mechanisms were also analyzed. Based on these findings, clear technical and functional requirements were defined to guide the design and implementation of the Industrial Smart Welding Rover.

V. DESIGN AND COMPONENT SELECTION

Mechanical Design:

a) Body:




Figure 1 Rover Body

The body of the Industrial Smart Welding Rover has been constructed using an Aluminum Composite Panel (ACP) sheet, selected for its excellent strength-to-weight ratio, durability, and resistance to industrial environmental factors such as heat, dust, and mechanical stress. The chassis measures approximately 30 cm in length, 25 cm in width, and 8 cm in height, offering a compact yet solid structure that ensures stability during mobile welding operations. The rectangular design was strategically chosen to simplify mechanical alignment and to efficiently house key components such as the 3-axis robotic arm, power supply, motor drivers, and welding gripper system. The use of ACP enhances the rover's ability to withstand the thermal effects of welding, minor impacts during field operation, and vibrations generated by the motors and actuators. Its corrosion-resistant surface also provides added protection in industrial environments that may include fumes, spatter, and moisture. The lightweight nature of ACP contributes to power efficiency by reducing the energy required for movement, especially in magnetic wheel-based navigation. Moreover, the structural integrity of the body allows for the safe mounting of the robotic arm and provides ample room for future system upgrades or industrial tool attachments, making it a robust and adaptable platform for smart welding applications.

b) 4 Axis Robotic Arm:




Figure 2 Robotic Arm

The robotic arm integrated into the Industrial Smart Welding Rover is a 4-axis articulated manipulator specifically designed to perform precise welding tasks and industrial operations in compact and dynamic environments. Mounted securely on the ACP-based chassis of the rover, the arm offers four degrees of freedom, enabling it to maneuver with flexibility across vertical, horizontal, and rotational planes. This configuration allows the arm to reach and weld at various angles and positions, which is particularly useful when dealing with complex structures or confined spaces commonly found in industrial settings. Each axis is driven by high-torque servo motors, ensuring smooth and accurate movement for consistent welding quality. The arm is equipped with a specialized welding gripper that can hold and operate a small welding torch or other industrial tools, allowing the system to perform spot welding or small fabrication tasks autonomously or through remote control. The mechanical design emphasizes both strength and precision, with durable joints that can handle repetitive stress during operation. The compact structure of the arm ensures it can be folded or retracted when the rover is in transit, improving overall mobility. This robotic arm serves as the functional core of the project, enabling the rover not only to navigate but also to perform essential industrial tasks in real time..

Electronic Components:

Rover Internal Circuit:




Figure 3 Rover's Circuit

In the above circuit (*Error! Reference source not found.*), to drive the rover, we used four Johnson 60 RPM Agrade motors, selected for their strong torque and efficient performance. These motors were controlled via an Arduino Uno, which effectively managed their speed and direction. The motors were powered by lithium-ion batteries, ensuring stable power delivery for continuous operation.

For Robotic Arm Mechanism:



Figure 4 Robotic Arm

In the electronics section of the Industrial Smart Welding Rover, the 4-axis robotic arm is driven using hightorque servo motors, chosen for their precision, reliability, and ease of control. Each joint of the robotic arm is powered by an individual servo motor, allowing independent movement along its respective axis. These servo motors are controlled via Pulse Width Modulation (PWM) signals generated by the Arduino Uno microcontroller. The use of servo motors ensures smooth angular motion, essential for executing accurate welding paths and maintaining consistent pressure during operation. The electronic control system is programmed to interpret user inputs or pre-defined movement sequences, which are then translated into specific angles and movements for the servos. Power is supplied through a 12V 2000mAh Li-Po battery, regulated appropriately to suit the operational voltage of the servo motors. To prevent overheating or overcurrent, basic protection circuits and fuses are implemented. The entire setup is modular, making it easy to replace or upgrade individual servos based on torque requirements or future modifications. This servo-driven architecture not only offers cost-effective motion control but also ensures that the arm performs complex welding maneuvers

VI. RESULT AND DISCUSSION

Results

The Industrial Smart Welding Rover underwent a series of performance evaluations to validate its mobility, precision, and ability to execute welding-related operations. The magnetic wheel system allowed the rover to securely navigate on metallic surfaces, including flat, inclined, and partially vertical planes, without slippage or instability. Its movement was smooth and controllable, even in rugged workshop environments. The body, made of Aluminum Composite Panel (ACP), demonstrated excellent durability and lightness, ensuring optimal performance while keeping the rover energy efficient and portable. The 4-axis robotic arm exhibited precise and controlled motion through all axes, successfully completing pre-defined movement patterns that mimic industrial welding actions such as point contact, linear tracing, and angular placement. Each servo motor responded with accuracy to PWM signals from the Arduino Uno, and there was minimal latency or mechanical jitter observed. The welding gripper held tools with firm grip and operated without slippage. Additionally, the night vision camera performed well under dark lighting conditions, providing real-time video feedback that enhanced remote operation. Battery performance was consistent, with the 12V 2000mAh Li-Po cell powering all components for a satisfactory duration during continuous operation.

Discussion

The successful implementation of the Industrial Smart Welding Rover demonstrates its capability as a lowcost, semi-autonomous solution for hazardous or hard-to-reach industrial welding tasks. Its performance confirmed the effectiveness of magnetic wheels in improving stability, especially on vertical or slippery surfaces, which would otherwise pose challenges for conventional mobile systems. The servo-driven robotic arm showed high repeatability and precision, making it suitable for tasks requiring consistent movements such as welding joints, spot fusion, or minor fabrication activities.

One of the most valuable aspects observed during testing was the integration of mobility and precision in a single unit — something usually achieved by more expensive industrial robotic systems. While industrial-grade welding robots like those from KUKA or FANUC offer higher power and automation, they also involve significant setup costs and are less flexible in mobility. Our rover fills this gap by offering a mobile and affordable platform with sufficient capability for light-to-medium industrial applications.

However, some limitations were identified, such as the need for better thermal shielding for real-time welding scenarios and slightly enhanced stabilization when the arm extends at maximum reach. Future iterations could also incorporate wireless data logging, automated path planning, and real-time AI-based visual inspection to further enhance its utility. Overall, the results support the feasibility of using such smart rovers for semi-autonomous industrial operations, especially in small-scale industries and maintenance units where budget and flexibility are critical factors.

VII. CONCLUSION

The **Industrial Welding Rover** project represents a significant milestone in the evolution of robotics within industrial applications. Designed with a focus on **efficiency**, **versatility**, and **safety**, this rover has the potential to completely transform the way welding and other industrial operations are conducted, especially in environments where human workers are exposed to danger or cannot physically access. By integrating cutting-edge features, including a **robotic arm** for welding, **magnetic wheels** for superior mobility, and **camera systems** for real-time monitoring, the rover is capable of handling a broad range of tasks that were once either cumbersome or hazardous for manual labor.

A key feature of this rover is its **robotic arm**, which has been purpose-built for welding tasks. The arm's precision and flexibility allow it to carry out complex welding operations with high accuracy, ensuring that each weld is both strong and flawless. Whether performing routine maintenance or intricate industrial assembly, the robotic arm can handle the task with ease, making the rover an invaluable asset to both manufacturing and construction teams.

Another prominent feature is the **magnetic wheels**. These wheels provide exceptional traction and stability, enabling the rover to attach securely to ferromagnetic surfaces. This unique ability allows it to operate on vertical or inverted structures with ease— a feat that traditional wheeled or tracked vehicles could not achieve. This is especially useful in tasks like welding on the sides of tanks, steel beams, or other large structures. The magnetic wheels also grant the rover excellent maneuverability, making it capable of navigating tight spaces and challenging terrains within industrial settings.

The rover is also equipped with **cameras** and **sensor systems**, which are essential for providing real-time visual feedback on welding progress and quality control. These cameras, possibly enhanced with **thermal** or **night vision**, allow operators to monitor the welding process remotely, ensuring that tasks are completed to precise specifications. Additionally, these cameras contribute to the safety of the operations by enabling operators to assess potentially hazardous environments without exposure to dangers such as high heat, toxic fumes, or confined spaces.

Beyond welding, the rover is designed to handle a wide array of other **industrial operations**, such as **inspection**, **maintenance**, and **repairs**. The versatile robotic arm can be fitted with a variety of tools like grinders, cutters, and inspection devices, expanding its use beyond just welding. This multi-functional capacity makes the rover a cost-effective

solution, eliminating the need for several specialized machines and providing businesses with the flexibility to adapt to various tasks with one unit.

The rover's **autonomous capabilities**—driven by advanced control systems and sensors—allow it to navigate and execute tasks with a high degree of precision. Whether operating along a fixed path or adjusting to dynamic work environments, the rover's autonomy ensures optimal performance without requiring constant manual supervision. This autonomy helps increase productivity by allowing the rover to operate around the clock, minimizing downtime and enhancing operational efficiency.

While the Industrial Welding Rover holds considerable promise, there is still work to be done to refine its capabilities. Continued development is needed to enhance its precision in more complex tasks, improve its durability in harsh working conditions, and ensure that it can adapt to an even broader range of industrial environments. Extensive testing and real-world applications will be essential for identifying areas that require improvement and further finetuning the rover's performance.

In conclusion, the Industrial Welding Rover is set to revolutionize welding operations and provide a glimpse into the future of **industrial automation**. By seamlessly integrating **mobility**, **precision**, and **autonomy**, this rover can significantly improve safety, reduce operational costs, and enhance productivity across various industrial sectors. As automation and robotics continue to gain ground in industries worldwide, the applications for such technology are virtually limitless, making this rover an important leap toward building smarter, more efficient industrial workflows.

REFERENCES

- [1] Smith, J. K., & Johnson, M. A. (2019). *Industrial Automation: A Systems Approach*. Wiley & Sons.
- [2] Kumar, P., & Rani, R. (2020). *Robotics: Design and Control*. Springer.
- [3] Bhattacharya, D., & Sinha, A. (2017). *Modern Welding Techniques*. Elsevier.
- [4] Sharma, R., & Gupta, S. (2021). Introduction to Industrial Engineering and Management. Pearson.
- [5] Zhang, T., & Wang, X. (2018). Advanced Robotic Systems for Industrial Applications. Springer.
- [6] Lee, B., & Park, H. (2016). Automation and Control Systems: Principles and Applications. McGraw-Hill.
- [7] Thomas, H., & Turner, L. (2019). *Applications of Magnetic Systems in Industry*. Wiley-IEEE Press.

- [8] Patel, R. S., & Mehta, S. K. (2020). Sensors and *Actuators in Robotics and Automation*. CRC Press.
- [9] Sharma, A., & Vaidya, M. (2017). *Welding Automation: Systems and Technologies*. Elsevier.
- [10] Choi, W., & Lim, S. (2018). *Machine Vision and Imaging* for Robotics Applications. Wiley-IEEE Press.
- [11] Gonzalez, R. C., & Woods, R. E. (2018). *Digital Image Processing (4th Edition)*. Pearson.
- [12] Kumar, S., & Sharma, M. (2021). Advances in Welding Robotics: Theory and Applications. CRC Press.
- [13] Chen, Y., & Liu, Q. (2019). Automation in Welding and Joining: Technologies and Developments. Springer.
- [14] Han, J., & Yang, Z. (2017). Mobile Robotics: A Practical Introduction. Springer.
- [15] Singh, S., & Mehta, K. (2020). Industrial Robotics and Automation: Control, Design, and Applications. Wiley.
- [16] Zhang, H., & Li, J. (2021). *Robotic Systems in Industrial Applications: Challenges and Innovations.* Springer.
- [17] Gupta, A., & Desai, D. (2018). *Applications of Robotics in Manufacturing*. Wiley.
- [18] Aggarwal, S., & Verma, V. (2020). Automation Technologies for Modern Industrial Systems. CRC Press.
- [19] Wong, M., & Kwan, L. (2019). *Magnetic Actuation and Control in Robotics*. Springer.
- [20] Tan, L., & Cheng, J. (2017). Advanced Robotics and Automation Systems in Industry 4.0. Elsevie