# An Investigation of Various Techniques to Perform Efficient Document Clustering

Er. Roopam Mandloi<sup>1</sup>, Er Khushboo Sawant<sup>2</sup>

<sup>1, 2</sup> Dept of Computer Science and Engineering <sup>1, 2</sup> Lakshmi Narain College of Technology(R.G.P.V), Indore, India

Abstract- Clustering means that the same things are kept together. Text clustering is a clustering application, which refers to the mixture of linked text documents. Document clustering plays a vital role in the development of search engines, where the document type is supposed to be identified in the minimum response time as a result of the query. Document clustering is crucial in terms of the overall purpose of membership monitoring, tracking, gathering subjects, and data retrieval in a professional manner. In the first instance, the designation refers to the updating of data recovery procedures. Recently, clustering techniques have been related in the regions, which involve browsing the gathered knowledge or ordering the findings of the web indices to address the query posed by the clients. This paper elaborates on the idea of document cum text clustering. This paper would include a survey of recent work in the area of text clustering. This paper would also include a critical analysis of current text clustering techniques. This paper also presents updated clustering methodology. The accuracy of proposed method is better.

*Keywords*- Document Clustering, Term Frequency, Preprocessing, Stemming, Clustering Algorithms

# I. INTRODUCTION

A decision tree [1][2][3] is a model for data mining and deep learning, i.e. the mapping of remarks on the topic to results on its importance. Tree scoring (discrete outcome) or tree regression are more accurate terminology for such tree models (continuous outcome). Leafs embody classifications in these tree structures, and branches constitute combinations of characteristics that contribute to such gradations. Learning decisions tree is called the technique of machine learning to generate a decision tree from the results.

Machine learning's common approaches[4][5][6]. There are three primary components of a decision tree:

- 1. A decision node that sets an attribute for checking.
- 2. An edge or branch that fits one of the potential attribute values that include one of the test attribute outcomes.

3. The class to which the entity belongs contains a leaf sometimes called an answer node.

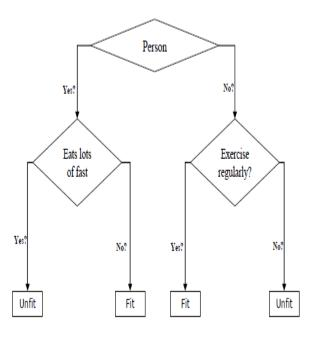


Figure 1: Decision Tree[6]

Two main steps in decision trees should be ensured:

- 1. Tree building: A decision tree is created on the basis of a specified series of training sessions. The test attribute for every decision node should be chosen and the class labeling for each leaf should be specified.
- 2. Classification: we begin by classifying a new instance by the root of the decision tree and then determine the attribute. The effect of this test causes the tree branch to decrease relative to its value. Repeat until a leaf has been found. The instance is then listed as the class characterizing the reached leaf.

Decision trees have also been used for intrusion detection [7][8][9]. The decision trees select the best features for each decision node during the construction of the tree

based on some well-defined criteria. One such criterion is to use the information gain ration.

# **II. LITERATURE SURVEY**

A correspondence survey of a few characterization calculations is completed with the assistance of the open source mining apparatuses. The trials were directed utilizing WEKA, KNIME, Tanagra, Rapid Miner and Orange, additionally the exactnesses were estimated. The arrangements like KNN, DT, Naïve Bayes and the choice Stump have been thought about utilizing every one of the five devices. It is noticed that the DT and KNN calculations results better than different calculations [10].

Choice tree characterization is an all around utilized strategy and best fit in clinical conclusion. C4.5 Decision Tree is perhaps the most famous and adequately utilized classifier for pregnancy information order. The C4.5 grouping calculation is utilized to anticipate the danger of pregnancy for ladies. Complexity during pregnancy has ended up to be a significant issue for ladies of today''s time prompting passing of both mother and hatchling. The exhibition of C4.5 Classifier is assessed for precision. Some other order strategies can likewise be utilized for breaking down pregnancy information, however C4.5 classifier is utilized because of its force, fame and productivity and the delicacy of the pregnancy issue. C4.5 classifier offers better execution and gives pregnant lady an exact degree of danger to give them a protected and solid pregnancy period [11].

Characterization is utilized to order every thing in the arrangement of information into one of the predefined set of classes utilized in more extensive applications, which groups different sorts of information. Irvine datasets from the University of California were contrasted and unique characterization strategies. All procedure has been assessed by thinking about the accuracy and execution time and execution. Assessment has been completed with J48, Regression Testing, Bayes Net and Naïve Bayes Updatable calculations. The execution of the datasets of numerous Classification procedures with assessment standards as precision and execution time has been analyzed. It is seen that presentation of grouping strategies changes with various dataset. Elements that influence the classifier"s execution are (I) dataset (ii) number of occurrences (iii) qualities and (iv) sorts of traits. J48 and Naïve Bayes Updatable have given better outcomes with other informational indexes utilized in correlation. The future work will zero in on the blend of arrangement strategies that can be utilized to build the presentation [12].

Cardiovascular coronary illness turns into the significant explanations behind the passings and in-time analysis is vital. Angiography can analyze precisely, however it is very exorbitant and prompts many results. A few existing approachs have been gathered information from patients and executed with many mining methods to get great exactness with a more modest sum cost and disadvantages. An information base with 303 patient records and 54 highlights has been utilized. The highlights considered in this information base are plausible indications of CAD according to the accessible therapeutic data. The datasets are cleaned utilizing a strategy called include creation. The boundaries acquire, certainty is estimated to gauge the productivity of forecast. This technique yields the exactness rate of 84.8 percent and it is better when contrasting existing methodologies. The future degree is to anticipate the status of individual courses. It is vital and critical to analyze the illness influenced patients than robust and generous people groups. To arrive at more improved and energizing results greater dataset, new constructions and more extensive mining styles may be applied [13].

Ischemic coronary illness is the best key reasons of death, so upgrades what's more, the thinking of symptomatic measures would be helpful. ML strategies can be used to examine and decipher the acquired consequences of an interesting patient dataset and this can be strong to improve the exactness of determination bit by bit. Numerous tests were directed and demonstrated that the outcomes got are comparable as like the consequences of clinical specialists. The calculations are delayed to dissect Receiver Operating Attributes (ROC) bend to adjust the tradeoffs of affectability and explicitness. The anticipating strength of ML techniques has been contrasted and analyzes utilized regularly and shows that it very well may be seriously improved [14].

The issues pertinent to coronary illness were explored for the individuals of both the sex utilizing mining rules to discover the explanation. The University of California, Irvine (UCI) Cleveland dataset was explored different avenues regarding the wiped out and solid dataset by taking certainty as a pointer. Guys have more possibility of getting heart hazards than females. The significant quality addressing solid and wiped out circumstances were perceived. It is noticed that the torment and exercise actuated angina determine the event of coronary illness for male and female. Resting ECG a significant factor and slant of level gives the confusion just for females. The outcomes showed that men are exceptionally powerless against Computer aided design than females. Prior to start of menopause, women are not having odds of getting coronary failure connected to the manly of comparative age [15].

Information Mining Tools need standardized information, clear cut information and some need numerous information scales. In view of the technique utilized various outcomes will be created. It is important to locate the appropriate information design for every characterization strategy to acquire solid outcomes. All out factors are valuable for settling on choices and finish up information for clinical information. Absolute information is useful for the greater part of the information mining methods and is generally simple to use for separating clinical information [16].

Viable information mining and inductive learning can be accomplished utilizing Decision trees which are utilized for characterization and prescient demonstrating. The Efficient C4.5 Calculation has been applied for the investigation of deals. C4.5 is broadly utilized characterization in prescient mining; its exactness debases for complex issues and calculations. To improve the exactness and execution of this calculation L Hospital rule is proposed by the creator. This standard abbreviates the computational advances and expands the exactness in settling on prescient choices alongside progress in data acquire. It is reasoned that the calculation acts effectively and fits the information ideal for the applications with gigantic volumes of informational collections. It is essentially better for applying genuine world applications. Developing of the DT can accelerate and better-organized choice tree can be acquired which prompts better guidelines. It is tried different things with the business examination of tobacco and discovered to be quick and proficient. The downsides of high memory use furthermore, helpless productivity because of greater information base are dispensed with [17].

The exhibition of C4.5 is improved by the utilization of L-Hospital Rule, which abbreviates the figuring and builds the productivity of dynamic calculations. By utilizing the comparable rule the pace of data acquire is improved a lot. It is reasoned that the improved calculation is proficient and fit precisely for the utilizations of enormous volumes of information, and its proficiency has been essentially better in accordance with the true application. Developing of the choice tree can accelerate and better-organized choice tree can be gotten which prompts better guidelines. This calculation was confirmed by the examination of tobacco deals. Quicker and more powerful outcomes were acquired without the difference in a ultimate choice. The impediments of low effectiveness and memory utilization while managing enormous measure of information were killed. On the off chance that the measure of information isn't huge, the first C4.5 is suggested as a result of its higher exactness [17].

Incapacity and demise of grown-ups are because of coronary illness in well created nations. Indeed, even examination was done in the determination and treatment of coronary coronary illness, still it is important to investigate further. The framework centers around the assessment and decrease of coronary illness. Examination of information was finished by C4.5 order strategy by thinking about five parting standards. Around 528 records were accumulated for investigation. It is assessed that DT"s uphold in distinguishing the danger and it may be a conclusive factor. Besides, the mined models and rules help with diminishing the Computer aided design horribleness and perhaps mortality. However, extra investigation by more noteworthy datasets for additional mining strategies and conditions are bit required [18].

### **III. PROPOSED APPROACH**

Clustering is a data partition into linked object classes. Each set, known as a cluster, consists of objects similar and unlike the object of other sets. The theory of a high quality clustering method for documents in other languages is that intra-cluster gaps should be minimised between documents. The allocation and type of information that is to end cluster membership are inconsistent with the classification, in which the classifier learns from certain classes , i.e. a collection of documents that are correctly labelled manually, the relation between objects and classes and replicates the output learned on unlabeled records.

Text records are input. These papers then identify key terms. In these papers, resemblance is then calculated. Euclidian distance is commonly used as a scale of similitude. The resulting clusters are then mapped on the basis of resemblance records.

A new centroid selection based updated K-means algorithm is used for the clustering of documents.

#### Steps of improved method

Output: D = {d1, d2, d3,..., di,..., dn } //set of documents di = { x1, x2, x3,..., xi,..., xm } k // Number of desired clusters.

#### Input: A set of k clusters

#### Working Procedure

- 1. For each record or data point, measure the distance from the sources. On the basis of term frequency, the source is chosen.
- 2. Set up in ascending order the distance (received in step 1).
- 3. 3: In K sets of the same dimension, split the array sorted. The centre of the set is also the centre of. sub-set

Repeat

- 4. The distance is measured now between every data point and all centres. The data set is then allocated to the nearest cluster
- 5. In this step, all cluster centroids are recalculated for each cluster. It's a new centroid.
- 6. All data points now. 6: Now, if this distance is less than or equal to the actual closest distance then the data point remains in the same cluster. The distance of each data point is then determined. Otherwise it is transferred to the next cluster.

Update:

- Stopping when a number of iterations is reached or established
- Stop when data points between the clusters are not shared
- stops the worth of a threshold

## **IV. RESULT ANALYSIS**

The data set that we used in our experiment is the patient data set. This is a multi disease data set. It contains data related to heart disease, kidney disease, eye disease, gangrene, diabetes, paralytic. It contains 14 attributes and 2074 records. Proposed algorithm is doing better than the existing algorithm in terms of accuracy, memory consumption It is shown below in figure 2 and 3.

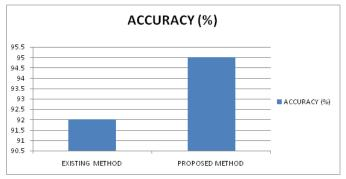

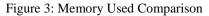


Figure 2 : Accuracy Comparison





# V. CONCLUSION

In terms of the general objective of membership surveillance, recording, capturing topics, and data retrieval in a competent way, record clustering is essential. Second, the classification refers to the advancement of record recovery procedures. In regions that involve looking for the cumulative knowledge or ordering the outcomes of the site indices to respond to the customer's query, clustering approaches have recently been related. This paper presents a review of document clustering. It also proposed updated method to perform clustering efficiently. The proposed clustering method is more accurate.

## REFERENCES

- [1] Singh Vijendra. Efficient Clustering For High Dimensional Data: Subspace Based Clustering and Density Based Clustering, *Information Technology Journal*; 2011, 10(6), pp. 1092-1105.
- [2] D Breiman, L., Friedman, J. H., Olshen, R. A., and Stone, C. J. "Classification and Regression Trees". Wadsworth International Group. Belmont, CA: The Wadsworth Statistics/Probability Series1984.
- [3] Quinlan, J. R. "Induction of Decision Trees". *Machine Learning*; 1986, pp. 81-106.
- [4] Quinlan, J. R. Simplifying "Decision Trees. International Journal of Man-Machine Studies" ;1987, 27:pp. 221-234.
- [5] Gama, J. and Brazdil, P. "Linear Tree. Intelligent DataAnalysis",1999,.3(1): pp. 1-22.
- [6] Langley, P. "Induction of Recursive Bayesian Classifiers". In BrazdilP.B. (ed.), Machine Learning: ECML-93;1993, pp. 153-164. Springer,Berlin/Heidelberg~lew York/Tokyo.
- [7] Witten, I. & Frank, E,"*Data Mining: Practical machine learning toolsand* techniques", 2nd Edition, Morgan Kaufmann, San Francisco, 2005.ch. 3,4, pp 45-100.
- [8] Yang, Y., Webb, G. "On Why Discretization Works for Naive-BayesClassifiers", Lecture Notes in Computer Science, vol. 2003, pp. 440 –452.
- [9] H. Zantema and H. L. Bodlaender, "Finding Small Equivalent Decision Trees is Hard", *International Journal* of Foundations of Computer Science; 2000, 11(2):343-354.
- [10] Huang Ming, Niu Wenying and Liang Xu, "An improved Decision Tree classification algorithm based on ID3 and the application in score analysis", *Software Technol. Inst.*, Dalian Jiao Tong Univ., Dalian, China, June 2009.
- [11] Chai Rui-min and Wang Miao, "A more efficient classification scheme for ID3", Sch. of Electron. & Inf. Eng., Liaoning Tech. Univ., Huludao, China; 2010, Version1, pp. 329-345.

- [12] Iu Yuxun and Xie Niuniu "Improved ID3 algorithm", *Coll. of Inf. Sci. & Eng.*, Henan Univ. of Technol., Zhengzhou, China;2010, pp. ;465-573.
- [13] Chen Jin, Luo De-lin and Mu Fen-xiang," An im pr oved ID3 decision tree algorithm", Sch. of Inf. Sci. & Technol., Xiamen Univ., Xiamen, China, page; 2009, pp. 127-134.
- [14] Jiawei Han and Micheline Kamber, "Data Mining: Concepts and Techniques", 2nd edition, Morgan Kaufmann, 2006, ch-3, pp. 102-130.
- [15] Shadab Adam Pattekari and Asma Parveen," PREDICTION SYSTEM FOR HEART DISEASE USING NAIVE BAYES", International Journal of Advanced Computer and Mathematical Sciences ISSN 2230-9624, Vol 3, Issue 3, 2012, pp 290-294.
- [16] R. Bhuvaneswari and K. Kalaiselvi, "Naïve Bayesian Classification Approach in Healthcare Applications", International Journal of computer Science and Telecommunication", vol. 3, no. 1, pp. 106-112, Jan 2012.
- [17] Nilakshi P. Waghulde, Nilima P. Patil,"Genetic Neural Approach for Heart Disease Prediction", International Journal of Advanced Computer Research (ISSN (print): 2249-7277, Vol 4 Number-3 IssueSept 2014.
- [18] P. Chandra, M. Jabbar, and B. Deekshatulu, "Prediction of Risk Score for Heart Disease using Associative Classification and Hybrid Feature Subset Selection," in 12th International Conference on Intelligent Systems Design and Applications (ISDA), 2012, pp. 628–634.