# An Efficacy of Palm Fibres And Bagasse Ash on Strength Improvement Characteristics of Cacl<sub>2</sub>

ISSN [ONLINE]: 2395-1052

# **Stabilized Black Cotton Soil**

Ayinala Lakshmi Prasanth<sup>1</sup>, R.Sai Teja<sup>2</sup>

<sup>1,2</sup>Lenora College of Engineering, E.G. Dist., AP

**Abstract-** Expansive soils, such as black cotton soils, are basically susceptible to detrimental volumetric changes, with changes in moisture. This behavior of soil is attributed to the presence of mineral montmorillonite, which has an expanding lattice. Among several techniques adopted to overcome the problems posed by expansive soils, CaCl<sub>2</sub> stabilization gained prominence during the past few decades due to its abundance and adaptability. Various remedial measures like soil moisture control, pre-wetting, stabilization have been practiced with varying degrees of success. However, these techniques suffer from certain limitations with respect to their adaptability, like longer time periods required for pre-wetting the highly plastic clays, difficulty in constructing the ideal moisture barriers, pulverization and mixing problems in case of CaCl<sub>2</sub> stabilization and high cost for hauling suitable refill material for soil replacement etc. Many researchers, all over the world are working, to evolve more effective and practical treatment methods, to solve the problems caused to pavements laid on expansive soils. Investigations on soil stabilization revealed with some other availability materials like Bagasse ash, quarry-dust, CaCl2, Palm fibers, waste plastics, etc., may be effectively used. Keeping in view the research findings outlined above, in the present work, it is attempted to study the effect of Bagasse ash, CaCl2 and Palm fiber on the strength characteristics of expansive soil. The research work yielded that the materials Bagasse ash, CaCl2, and Palm fibers had shown promising influence on the properties of problematic expansive soil, thereby giving a two-fold advantage in improving a problematic soil and also solving a problem of waste disposal. The present study deals with testing of a problematic expansive soil with the aim to investigate its engineering properties and further stabilize it to be suitable for foundation constructions or as sub-grades. From the present study, it can be summarized that the materials Bagasse ash, CaCl<sub>2</sub>, and Palm fibers had shown promising influence on the properties of problematic expansive soil, thereby giving a twofold advantage in improving a problematic expansive soil and also solving a problem of waste disposal.

*Keywords*- Expansive Soil, Volumetric Changes, Montmorillonite, Bagasse ash, CaCl<sub>2</sub>, Palm fiber

#### I. INTRODUCTION

Soil is altered from its parent material by the interactions between the lithosphere, hydrosphere, atmosphere, and biosphere. It is a mixture of mineral and organic materials in the form of solids, gases and liquids.

Soil is a natural body consisting of layers (soil horizons) that are primarily composed of minerals which differ from their parent materials in their texture, structure, consistency, and colour, chemical, biological and other characteristics. It is the unconsolidated or loose covering of fine rock particles that covers the surface of the earth. Soil is the end product of the influence of the climate (temperature, precipitation), relief (slope), organisms (flora and fauna), parent materials (original minerals), and time. In engineering terms, soil is referred to as regolith, or loose rock material that lies above the 'solid geology'. In horticulture, the terms 'soil' is defined as the layer that contains organic material that influences and has been influenced by plant roots and may range in depth from centimetres to many meters.

Expansive soils are highly problematic because of their alternate swelling and shrinkage. World over, problem of expansive soils has appeared as cracking and break-up of pavements, railway and highway embankments, roadways, building foundations, irrigation systems, water lines, sewer lines, canal and reservoir linings. The losses due to extensive damage to highways running over expansive soil sub-grades are estimated to be in billions of dollars all over the world.

Expansive soils are found in arid and semi-arid regions of the world and, hot climate and poor drainage conditions are usually associated with the formation of these soils. In INDIA, these soils are generally called as black cotton soils and cover about 20% of the total land area. They are found in the states of Andhra Pradesh, Gujarat, Karnataka, Madhya Pradesh, Maharashtra and Tamilnadu.

Page | 1 www.ijsart.com

# ISSN [ONLINE]: 2395-1052

#### **OBJECTIVE**

The objective of the present work is to study the impact of the materials like Bagasse ash, CaCl2, and the curing period of the mix on the index properties of problematic expansive soil through laboratory experimentation

- To study the impact of proposed additives and admixtures on the properties of expansive soils through laboratory experimentations.
- To evaluate the performance of expansive soil when stabilized with proposed additives and admixtures and their suitability for fill material and sub grade material.
- To investigate the suitability and adoptability of Palm Fibers (PF) as discrete reinforcement.

# II. REVIEW OF LITERATURE

Expansive soils are the soils which expand in presence of water and shrink in the absence of water. The clay mineral montmorillonite is mainly responsible for the expansive nature of the soil. The expansive soils are also called swelling soils are black cotton soils. Expansive soils are generally residual soils left at the place of their formation after chemical decomposition of the rocks such as basalt and trap.

# **Origin and Occurrence of Expansive Soils**

The key element which imparts swelling characteristics to any ordinary non-swelling soil is a clay mineral. There are several types of clay minerals of which Montmorillonite has the maximum swelling potential. The origin of such soil is sub aqueous decomposition of blast rocks, or weathering in situ formation of important clay mineral takes place under alkaline Environments. Due to weathering conditions if there is adequate supply of magnesium of ferric or ferrous oxides and alkaline environments. Along with sufficient silica and aluminum, it will favor the formation of montmorillonite. The depth of expansive soil is shallow at the place of formation with the parent rock underneath.

# Clay Mineralogy

Generally clay-minerals can be divided into three general groups on the basis of their crystalline arrangements such as:

• Kaolinite Mineral,

- Montmorillonite Mineral,
- Illite Mineral.

Of these minerals montmorillonite and illite are responsible for swelling of soils.

**Kaolinite:** This is the mineral type of non-expansive because of containing a stronger hydrogen bond that can holds individual particle of clay together and wound allow to expand

**Illite:** this is the mineral type of limited expansion because of containing weaker potassium bonds and that allowed limited expansion. The properties of this mineral group are intermediate between that of kaolinite and montmorillonite. The swelling of illite mineral is more than that of kaolinite and lesser than montmorillonite

**Montmorillonite:** This mineral type weakly linked and water can easily flow into this montmorillonite clays and separate the particles.

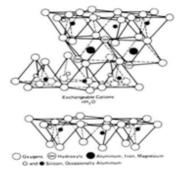


Figure 1. Montmorillonite Structure

# Need for Study of Expansive Soil

From the last few decades, inexorable trials were made to minimize losses and problems occurred with engineering the problems caused by expansive soils are processing. Because these soils commonly involve in beneath areas covered by slabs, buildings, pavements like highways, airport runways, canal linings and pipe lines. The damage may be in the form of vertical movement due to the corresponding changes in the environment.

High expansion may be occurred some times. Shrinkage of this soil due to particles displacement results from pore water tensions developed by capillary menisci. For preferred orientation of platy particles parallel to the horizontal, vertical shrinkage on drying is greater than lateral shrinkage. For example vertical shrinkage of seven sisters" clay was three times greater than horizontal shrinkage.

Page | 2 www.ijsart.com

Expansive soils act more slowly and losses that incurred due to these are in worldwide and much of it may be avoided by recognition of the concerned severity and working on it and following some remedial measures like in design calculations, maintenance of new facilities. Although expansive soils are most common sources of heave, other mechanism also observed. Sedimentary rocks formed from clays, such as clay stone and shale are often expansive. Swelling pressures and heave are often very high because of the high unit weight of rocks. By oxidation or carbonization some rocks can able to expand. These processes create by products, which occupy a larger volume than the original materials. Swelling mainly due to water infiltrates between and interstices itself, leads to separation.

# **Problems Associated With Expansive Soil**

- Damages to the Pavement Sub grades
- Rutting
- Longitudinal cracks
- Damages to the building foundations
- Damages to super structure
- Cracks in buildings

# Remedial Measures to Overcome Problems of Expansive Soil

If soil has a high deformation, the preventive measures are required. These measures can be broadly classified into the following categories.

- Avoiding highly compressible soils
- Alterations to these soils

In case of foundations, Sand Cushion method, Stiffening the foundation by adopting Alterations, Mat Foundations, Heat treatment, Chemical stabilization, soil replacement technique are some of the remedial measures to overcome the problems of compressible marine clay soils.

In case of Pavement sub grades, stabilization techniques can be adopted using various industrial waste considering the economy and also chemical additives for easy mixing and early results. The reinforcement techniques also plays vital role in improving the load carrying capacity of the marine clay beds.

- Soil Replacement
- Sand Cushion Method
- Stiffening the Foundation and Super structure
- Mat Foundation

- Stone Columns
- Heat Treatment
- Stabilization



ISSN [ONLINE]: 2395-1052

Figure 2. Expansive Soil Showing Cracks

# **STABILIZATION**

Stabilization is the process of improving the engineering properties of the soil and thus making it more stable. Although there is an immediate strength improvement due to textural changes, stabilization involves the formation of cementitious compounds within the clay structure over time. Stabilization alters the following engineering properties.

- Increases load bearing capacity and shear strength of the soil
- Decreases the permeability and compressibility

There are different types of stabilization. They are:

- Mechanical stabilization
- Cement stabilization
- Lime stabilization
- Bituminous stabilization
- Chemical stabilization
- Thermal stabilization

# Various Investigations on Expansive Soils

Amit S. Kharade1, Vishal V. Suryavanshiare studied and investigation done on "waste product Bagasse ash" from sugar industry can be used as stabilizing material for expansive soils" in 2014. The effective percentage replacement of Bagasse ash was found to be 6%. The results improved at 6% replacement are as follows – The maximum dry density increased by 5.8%, California bearing ratio (CBR) increased by 41.52% and Compressive strength increase by 43.58%.

Page | 3 www.ijsart.com

A.T.Manikandan, M.Moganraj studied on "consolidation and rebound characteristics of expansive soil by using lime and Bagasse ash" in April 2014, based on the test results in this study reveals that a series of liquid and plastic limit tests were performed on the untreated and Bagasse ash - Lime treated soil samples. It is observed that as the increases in Bagasse ash content with Lime, there is a marked reduction in liquid limit whereas plastic limit is increases.

Akshaya Kumar Sabat Experimented on "Utilization of Bagasse Ash and Lime Sludge for Construction of Flexible Pavements in Expansive Soil Areas" in 2013 the following conclusions are drawn from this study. The addition of Bagasse ash to expansive soil decreases the MDD and increases the OMC of the expansive soil irrespective of the percentage of addition of Bagasse ash. The UCS and soaked CBR are observed to have maximum values corresponding to the mix having proportion of, soil 76%,bagasse ash 8% and lime sludge 16%. The optimum proportion of soil: Bagasse ash: lime sludge is found to be 76:8:16. The swelling pressure goes on decreasing with addition of both Bagasse ash and lime sludge.

N. K. Ameta D.G. M. Purohit, A. S. Wayal are studied on "Characteristics, Problems and Remedies of Expansive Soils" of Rajasthan, India in 2007 Suggested Remedies For Swelling Soils are as follows. The swelling soil causes due to its expansive nature with water cracks are formed in buildings, canal lining etc. various suggestions to overcome the problem is as under. Provide CNS layer.

C. Rajakumar, T. Meenambal, P. D. Arumairaj done a team work on "California Bearing Ratio Of Expansive Sub grade Stabilized With Waste Materials"in2014 Based on the experimental studies the following conclusions were drawn. Sub grade soil used in this project was classified as clay of high plasticity. The soaked CBR value of untreated soil is 1.63% and 2.24% under both light and heavy compaction and hence it requires to be stabilized.CBR values increased for 4%, 8%, 12%, 16%,20% of Coal ash + Groundnut shell ash, Coal ash + Bagasse ash and Bagasse ash + Groundnut shell ash combinations with uniform proportions. The UCC strengthalso increased for 4%, 8%, 12%, 16%, 20% of Coal Ash + Groundnut shell ash, Coal ash + Bagasse ash and Bagasse ash+ Groundnut shell ash combinations with uniform proportions.

G Radhakrishnan Dr M Anjan Kumar and Dr GVR PrasadaRaju done a study on "Swelling Properties of Expansive Soils Treated with Chemicals and Bagasse ash" in 2014 the following conclusions are drawn based on the

present laboratory study. Engineering Properties of the collected expansive soil samples indicate that soil samples comes under CH group. The Differential Free Swell value of the soil is 140%, indicating that the soil is highly expansive. Consistency limits indicate that the soil is high plasticity. The Swelling Pressure value is very high of the order of 295 KPa. From the experimental study it is observed that the treatment of the expansive soil with Aluminium Chloride (AlCl3) and Bagasse ash at 1% and 10% respectively is more effective than the other.

#### **METHODOLOGY**

In this we will discuss about the properties of different types of materials used during the laboratory experimentation were presented. And a brief description of theexperimental procedures adopted in this investigation and the methodology adopted during the course of study are briefly presented.

# **Materials Used and Their Properties**

The details of the various materials used in the laboratory experimentation are reported in the following sections.

# **Expansive Soil**

The soil used was a typical black cotton soil collected from 'Kothapeta' near Amalapuram, in East Godavari District, Andhra Pradesh State, India. The properties of soil are presented in the Table All the tests carried on the soil are as per IS specifications.

Table 1. Table 3.1 Properties of Expansive Soil

S. No.	Properties	Valu e		
1	Specific Gravity	2.72		
2	DFS (%)	113		
	Atterberg limits			
	Liquid Limit (%)	69.4		
3	Plastic Limit (%)	23.5		
	Plasticity Index (%)	45.9		
4	IS Soil Classification C			
	Compaction Properties			
5	O.M.C. (%)	30.6		
,	M.D.D. (g/cc)	1.56		

Page | 4 www.ijsart.com

CBR (%)				
6	6 Un Soaked			
7	Soaked 0.74			
Shear Test Properties				
8	C <sub>u</sub> (kpa)	56		
8	Ø <sub>u</sub> (degrees)	00		

# **Bagasse Ash**

For the present study, the Bagasse ash has been brought from the sugar factory at mallam village, AP. The major ingredients present in this Bagasse ash are Silicon, Aluminium and Iron. The properties of Bagasse ash are given in the below tables

Table 2.
Table 3.2 Properties of Bagasse ash

S. No. Properties Value		
1	Specific Gravity	2.12
	Grain Size Distribution	
2	Sand (%)	25
	Silt (%)	70
	Clay (%)	5
	Atterberg limits	
3	Liquid Limit (%)	44
Plastic Limit (%) NP		NP
	Plasticity Index (%) NP	
	Compaction properties	
4	O.M.C. (%)	17.4
	M.D.D. (g/cc)	1.29
	CBR (%)	•
5	Un Soaked	10.5
6	Soaked	3.15

Table 3. Table 3.3 Chemical Composition of Bagasse ash

S.No	Name of the chemical	Symbol	Range of % by Weight
1	Silica	SiO <sub>2</sub>	61 to 64.29
2	Alumina	Al <sub>2</sub> O <sub>3</sub>	21.6 to 27.04
3	Ferric Oxide	Fe <sub>2</sub> O <sub>3</sub>	3.09 to 3.86
4	Titanium Dioxide	TiO <sub>2</sub>	1.25 to 1.69

5	Manganese Oxide	MnO	Up to 0.05
6	Calcium Oxide	CaO	1.02 to 3.39
7	Magnesium Oxide	MgO	0.5 to 1.58
8	Phosphorous	P	0.02 to 0.14
9	Sulphur Trioxide	$SO_3$	Up to 0.07
10	Potassium Oxide	K <sub>2</sub> O	0.08 to 1.83
11	Sodium Oxide	Na <sub>2</sub> O	0.26 to 0.48
12	Loss of ignition		0.20 to 0.85

#### Calcium chloride

Calcium chloride is an inorganic compound. It's a salt with the chemical formula Cacl2. It is a white colored crystalline solid at room temperature, highly soluble in water. Calcium chloride is an inorganic salt, which is a by-product of sodium carbonates. The use of calcium chloride in place of lime, as calcium chloride is more easily made into calcium charged supernatant than lime. A recent study indicated that CaCl could be an effective alternative to conventional lime used due to its ready dissolvability in water and to supply adequate calcium ions for exchange reactions. Calcium chloride is known to be more easily made into calcium charged supernatant than lime and helps in ready cation exchange reactions. CaCl might be effective in soils with expanding lattice clays. The bibliography on stabilization of soil and calcium chloride is giving its wide use in highways. Hausmann and Shepard have stated that CaCl enjoyed its wide use as dust palliative and frost control of subgrade soil. Calcium chloride has hygroscopic property.

# **PALM FIBER**

Palm fiber is a natural fiber obtained from various portions of Palm tree, which is found inabundance in the southern parts of India. Characterization of plant fiber can be done based on its cellular structure. The chemical structure of

# **List of Laboratory Tests**

- The grain size distribution
- Specific gravity
- Swell Tests- Differential Free swell
- Index properties –Liquid Limit, Plastic Limit
- Compaction tests
- Penetration tests- California bearing ratio tests.
- Strength tests- Tri- axial shear tests

Page | 5 www.ijsart.com

# SAMPLE PREPARATION

The soil was initially air dried, pulverized and then was sieved through 4.75mm sieve, prior to the testing. The samples were prepared by mixing the pulverized and sieved soil with the needed stabilizing agents in dry condition and then required amount of water is added to make a consistent mix by thorough mixing. The following tests were conducted as per IS Codes of practice to assess the influence of Bagasse ash, Cacl2 and PF on the problematic expansive soil.

- i. Compaction tests
- ii. Penetration tests- California Bearing Ratio test.
- iii. Strength tests-Tri-axial shear test

The following table lists the different variables and their respective contents used in the present study

Table 4.
3.4 Table Different Variables Studied

S.No.	Stabilizing Agent	% Content
1	Bagasse ash	0, 5, 10, 15 & 20
2	Lime	0, 2, 4, & 6
3	PF	0, 0.5, 1.0, & 1.5

# RESULTS AND DISCUSSIONS

Details of the laboratory experimentation carried out by stabilizing expansive soil with Bagasse ash Cacl2 and Palm Fibers had been discussed in the previous chapter. In this chapter a detailed discussion on the results obtained from laboratory experimentation are presented.

Table 5.

Table 4.1 Variation of OMC & MDD with % Replacement of BA in E.S

S. No	% of BA	OMC (%)	MDD (gm/cc)	
1	0	30.6	1.28	
2	5	28.8	1.52	
3	10	27.1	1.59	
4	15	25.8	1.64	
5	20	24.2	1.60	

Table 6. **Table 4.2** Variation of OMC & MDD with % of Cacle

Tabl	Table 4.2 Variation of OMC & MDD with % of Cact2			
S.	% of	OMC	MDD (gm/cc)	
No	$Cacl_2$	(%)		
1	0	25.8	1.61	
2	2	26.4	1.62	
3	4	27.3	1.64	
4	6	28.1	1.63	

Table 7. **Table 4.3** Variation of OMC & MDD with % of PF

S. No	% of PF	OMC (%)	MDD (gm/cc)
1	0	27.6	1.65
2	0.5	27.3	1.64
3	1	26.8	1.63
4	1.5	26.5	1.62

Table 8. **Table 4.4** Variation of Cohesion with % of PF

S. No	% of PF	Cu	% Increase in Cu
1	0	102	-
2	0.5	104	1.9
3	1	108	5.9
4	1.5	107	4.9

 $\begin{table}{ll} Table 9. \\ Table 4.5 \mbox{ Variation of Angle of Internal Friction(AIF) with \% of PF \end{table}$ 

S. No	% of PF	AIF	% Increase in AIF
1	0	40	-
2	0.5	50	25
3	1	80	100
4	1.5	70	75

Table 10. **Table 4.6** Variation of CBR with % PF

S. No	% of PF	Un Soaked	% Increase
1	0	7.4	-
2	0.5	7.9	6.7
3	1	8.1	9.5
4	1.5	8	8.4

Page | 6 www.ijsart.com

Table 11.
Table 4.7 Variation of CBR with % PF

S. No	% of PF	Soaked	% Increase
1	0	7.9	-
2	0.5	8.3	5.1
3	1	8.8	11.4
4	1.5	8.5	7.6

Table 12.
Table 4.8 Variation of OMC & MDD with various mixproportions

S. No.	Mix Proportions (P)	OMC (%)	MDD (gm/cc)
1	Only Soil (P1)	30.7	1.54
2	E.S+15%B.A ( <b>P2</b> )	25.9	1.63
3	E.S+15%B.A+4% Cacl <sub>2</sub> ( <b>P3</b> )	27.5	1.66
4	E.S+15%B.A+4% Cac <i>l</i> <sub>2</sub> +0.5%PF ( <b>P4</b> )	27	1.64
5	E.S+15%B.A+4% Cac <i>l</i> <sub>2</sub> +1.0%PF ( <b>P5</b> )	26.8	1.63
6	E.S+15%B.A+4% Cac <i>l</i> <sub>2</sub> +1.5%PF ( <b>P6</b> )	26.3	1.62

Table 13.

Table 4.9 Variation of Shear Parameters with various mix Proportions

S. No.	Mix Proportions (P)	Cu	AIF
1	Only Soil (P1)	58	2
2	E.S+15%B.A ( <b>P2</b> )	82	3
3	E.S+15%B.A+4% Cac <i>l</i> <sub>2</sub> ( <b>P3</b> )	104	5
4	E.S+15%B.A+4% Cacl <sub>2</sub> +0.5%PF ( <b>P4</b> )	105	6
5	E.S+15%B.A+4% Cacl <sub>2</sub> +1.0%PF ( <b>P5</b> )	110	10
6	E.S+15%B.A+4% Cac <i>l</i> <sub>2</sub> +1.5%PF <b>(P6)</b>	109	9

Table 14.

Table 4.10 Variation of Un Confined Compressive Strngth with various mix proportions (kN/Sq.m)

with various link proportions (ki v.5q.in)			
S. No.	Mix Proportions (P)	UC Stength	
1	Only Soil (P1)	112	
2	E.S+15%B.A ( <b>P2</b> )	162	
3	E.S+15%B.A+4% Cacl <sub>2</sub> ( <b>P3</b> )	240	
4	E.S+15%B.A+4% Cacl <sub>2</sub> +0.5%PF( <b>P4</b> )	250	
5	E.S+15%B.A+4% Cac <i>l</i> <sub>2</sub> +1.0%PF( <b>P5</b> )	289	
6	E.S+15%B.A+4% Cac <i>l</i> <sub>2</sub> +1.5%PF( <b>P6</b> )	269	

Table 15.

Table 4.11 Variation of CBR Values with various mix proportions

S. No.	Mix Proportions (P)	Un Soaked	Soaked
1	Only Soil (P1)	2.01	0.7
2	E.S+15%B.A ( <b>P2</b> )	4.4	3.7
3	E.S+15%B.A+4% Cacl <sub>2</sub> ( <b>P3</b> )	7.3	7.8
4	E.S+15%B.A+4% Cac <i>l</i> <sub>2</sub> +0.5%PF <b>(P4)</b>	7.8	8.4
5	E.S+15%B.A+4% Cac <i>l</i> <sub>2</sub> +1.0%PF <b>(P5)</b>	8.1	8.9
6	E.S+15%B.A+4% Cac <i>l</i> <sub>2</sub> +1.5%PF <b>(P6)</b>	8	8.6

Table 16.
Table 4.12 Variation of Bearing Capacity with various mix proportions (kN/Sq.m)

S. No.	Mix Proportions (P)	SBC
1	Only Soil (P1)	129
2	E.S+15%B.A ( <b>P2</b> )	198
3	E.S+15%B.A+4% Cacl <sub>2</sub> ( <b>P3</b> )	296
4	E.S+15%B.A+4% Cacl <sub>2</sub> +0.5%PF ( <b>P4</b> )	312
5	E.S+15%B.A+4% Cacl <sub>2</sub> +1.0%PF ( <b>P5</b> )	394
6	E.S+15%B.A+4% Cacl <sub>2</sub> +1.5%PF ( <b>P6</b> )	357

Page | 7 www.ijsart.com

Table 17.

Table 4.13 Variation of Pavement Thickness with various mix proportions (m)

S. No.	Mix Proportions (P)	Un Soaked	Soake d
1	Only Soil (P1)	0.6	0.97
2	E.S+15%B.A ( <b>P2</b> )	0.38	0.43
3	E.S+15%B.A+4% Cacl <sub>2</sub> ( <b>P3</b> )	0.24	0.27
4	E.S+15%B.A+4% Cac <i>l</i> <sub>2</sub> +0.5%PF ( <b>P4</b> )	0.22	0.26
5	E.S+15%B.A+4% Cacl <sub>2</sub> +1.0%PF ( <b>P5</b> )	0.21	0.25
6	E.S+15%B.A+4% Cacl <sub>2</sub> +1.5%PF ( <b>P6</b> )	0.23	0.265

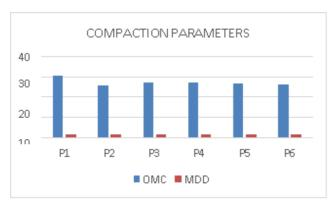


Figure 3. Bar chart showing the effect of B.A, Cacl<sub>2</sub> & PF on compaction parameters of Problematic Expansive Soil.

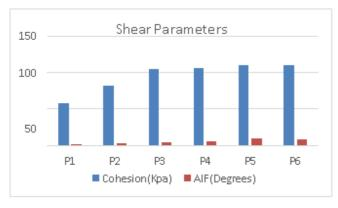


Figure 4. Bar chart showing the effect of B.A, Cacl<sub>2</sub> & PF onshear parameters of Problematic Expansive Soil.

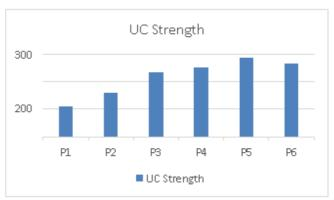


Figure 5. Bar chart showing the effect of B.A, Cacl<sub>2</sub> & PF onUn confined compressive strength of Problematic Expansive Soil.



Figure 6. Bar chart showing the effect of B.A, Cacl<sub>2</sub> & PF on CBR Values of Problematic Expansive Soil.



Figure 7. Bar chart showing the effect of B.A,  $\operatorname{Cac} l_2$  & PF on safe bearing capacity of Problematic Expansive Soil.

Page | 8 www.ijsart.com

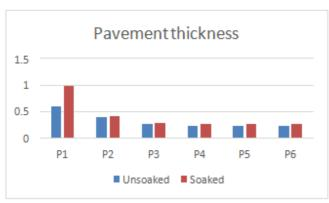


Figure 8. Bar chart showing the effect B.A, Cacl<sub>2</sub> & PF on pavement thickness of Problematic Expansive Soil.

# EFFECT OF B.A, Cacl<sub>2</sub> & PF ON THE PROPERTIES OF EXPANSIVE SOIL

Table 4.8 to 4.13 shows the summarized results of the behaviour of expansive soil stabilized with Bagasse ash, Bagasse ash + Cacl2, Bagasse ash + Cacl2 + PF. From the tables it is evident that the addition of Bagasse ash to the virgin expansive soil showed an improvement in maximum dry density by about 3.2% and on further blending it with Cacl2, it increased to 5.1%.

The corresponding optimum moisture content reduced for only Bagasse ash mixing and then increased slightly when Cacl2 is added to Bagasse ash soil mix. The shear parameters also were improved with the addition of Bagasse ash, Cacl2 – Bagasse ash and Cacl2 – Bagasse ash – PF. There is an improvement of 45% incohesion when the virgin soil was replaced with 15% Bagasse ash and when it is further blended with Cacl2, it improved by about 26% further.

The addition of Cacl2 had mobilized little amount of friction to the mix. The angle of internal friction was further improved by about 100% when the mix was blended with 1%PF and also the cohesion has improved by about 93% when compared to that of virgin expansive soil.

The corresponding unconfined compressive strength was improved by about 245%. There is an improvement in unsoaked and soaked C.B.R values also by about 3 times and 11 times respectively. From the above discussions, there is a significant improvement in the shear as well as C.B.R parameters of the virgin expansive soil by part replacing with 15% Bagasse ash and then blending it with 4%  $Cacl_2$  and further reinforcing it with 1% discrete inclusions of PF.

Figures 4.1, 4.2, 4.3, 4.4, 4.5 and 4.6 shows the bar chart of various parameters studied to assess the behaviour of expansive soil when treated with optimum contents of Bagasse ash and Cacl2 i.e. 15% and 4% and further mixing it with different percentages of PF i.e. from 0% to 1.5% with an increment of 0.5%. From the figures, it is clear that the problematic expansive soil was improved by stabilizing it with Bagasse ash, Cacl<sub>2</sub>, PF.

This results in reducing the construction material by effective utilization of waste materials, solving the problem of waste disposal to some extent. From the above discussions, it can be ascertained that the materials Bagasse ash, Cacl2, and Palm Fiber has shown promising influence on the properties of problematic expansive soil, thereby giving a two-fold advantage in improving a problematic soil and also solving a problem of waste disposal.

#### **CONCLUSIONS**

- From the laboratory studies, it is observed that the expansive soil chosen was a problematic soil having high swelling, with high plasticity and low strength characteristics.
- 2. There is a gradual increase in maximum dry density with an increment in the % replacement of Bagasse ash up to 15% with an improvement of 3.2% and the corresponding optimum moisture content values decreased with a % reduction of 21%.
- The shear parameters also were improved with the addition of Bagasse ash, Cacl2 Bagasse ash and Cacl2 Bagasse ash PF. There is animprovement of 45% in cohesion when the virgin soil wasreplaced with 15% Bagasse ash and when it is further blended with Cacl2, it improved by about 26% further
- 4. The angle of internal friction was further improved by about 100% when the mix was blended with 1%PF and also the cohesion has improved by about 93% when compared to that of virgin expansive soil.
- The corresponding unconfined compressive strength was improved by about 245%. There is an improvement in unsoaked and soaked C.B.R values also by about 3 times and 11 times respectively.
- 6. There is a reduction in pavement thickness by about 288% in soaked CBR condition.

#### **REFERENCES**

[1] Amit S. Kharade1, Vishal V. Suryavanshiare (2014) "waste product Bagasse ash from sugar industry can be used as stabilizing material for expansive soils" Volume: 03 Issue: 04.

Page | 9 www.ijsart.com

- [2] T.Manikandan, M.Moganraj (2014) Consolidation And Rebound Characteristics Of Expansive Soil By Using Lime And Bagasse Ash Volume: 03 Issue: 03.
- [3] Akshaya Kumar and Sabat (2013) Potential Utilization of Solid Waste (Bagasse Ash) Journal of Minerals & Materials Characterization & Engineering, Vol. 9, No.1, pp.67-77.
- [4] N. K. Ameta D.G. M. Purohit A. S. Wayal Characteristics, Problems and Remedies of Expansive Soils of Rajasthan, India.
- [5] Dr. D S V Prasad Dr. G V R Prasada Raju M Anjan Kumar Utilization of Industrial Waste in Flexible Pavement Construction EJZE.
- [6] C.Rahjakumar, T.Meenabal, P.D Armairaj in California beraing ration of expansive sub grade stablised with waste materials. IJAS and G @ BRCORP
- [7] G Radhakrishnan Dr M Anjan Kumar and Dr GVR PrasadaRaju (2014) "Swelling Properties of Expansive Soils Treated with Chemicals and Bagasse ash"

Page | 10 www.ijsart.com