# Analysis Of A Building Considering Floating Column Under Lateral Load Condition Using ETABS

#### Durgesh Bajpai<sup>1</sup>, Hitesh Kodwani<sup>2</sup>

Civil Engineering Department

<sup>1</sup>M.Tech Scholar, SAM college of engineering and technology, Anand nagar, Bhopal, Madhya Pradesh 462001, India <sup>2</sup>Assistant Professor, SAM college of engineering and technology, Anand nagar, Bhopal, Madhya Pradesh 462001, India

Abstract- Columns rest on the beam without foundation are called floating column. They are used commonly in multistorey buildings which are purposed to hold parking at ground floor or open halls at higher floors. Discontinuation within the load transfer path is seen in this column. Thus they are designed for gravity loads. But these structures aren't designed for earthquake loads. In present scenario structures with floating column may be a common characteristic in urban India. However in tectonic areas, this type of structure is not preferred due to discontinuity of load transfer path i.e. whole earthquake load on the structure is shared by the shear walls without any loads on the floating columns.

*Keywords*- Floating columns, Equivalent static analysis, Storey displacement, Storey drift, Base shear, Etabs

## I. INTRODUCTION

Many urban multistory buildings in India today have open first storey as an unavoidable feature. This is primarily being adopted to accommodate parking or reception lobbies in the first storey. Whereas the total seismic base shear as experienced by a building during an earthquake is dependent on its natural period, the seismic force distribution is dependent on the distribution of stiffness and mass along the height. The behavior of a building during earthquakes depends critically on its overall shape, size and geometry, in addition to how the earthquake forces are carried to the ground. The Response of a structure to the ground vibration is a function of the nature of foundation soil; materials, form, size and mode of construction of structure; and the duration and characteristics of ground motion. IS 1893 (part I):2002 specifies the various criteria for design of structure considering earthquake zones, type of structure, soil type, importance factor of structure, response reduction factor etc. The b asic criteria of earthquake resistant design should be based on lateral strength as well as deformability and ductility capacity of structure with limited damage, but no collapse. The floating columns or hanging columns are also vertical members similar to normal RC columns. The hanging columns are normally constructed above the ground storey, so that the ground storey can be utilized for the parking, playground, and function halls.

## • Floating Column

Floating column is a column member that is constructed over the beam or slabs of any intermediate floors of a structure. Unlike normal columns, these columns are not attached to any footings or pedestal. The floating column construction is a new development made to serve a certain architectural purpose in the building construction.

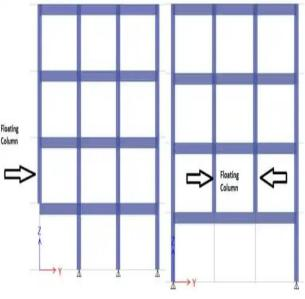


Fig 1 Building with floating column

#### • General Principle of Structure Design

The term "structure" refers to anything that is constructed or built from different interrelated parts with a fixed location on the ground. The structure is responsible for maintaining the shape and form under the influence of subjected forces. FORCE is important that the strength and stability of a structure and its individual components must be considered.

## Seismic Analysis

Earthquake or seismic analysis is a subset of structural analysis which involves the calculation of the response of a structure subjected to earthquake excitation. This is required for carrying out the structural design, structural assessment and retrofitting of the structures in the regions where earthquakes are prevalent.

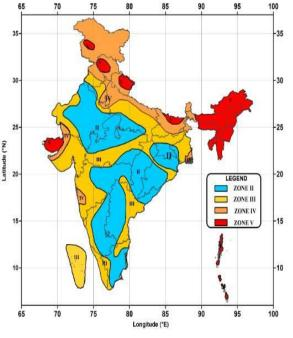


Fig 2 Seismic Map India

Structural Response to Earthquake

The design of structures in earthquake regions has been based upon the assumption of a lateral load proportional to the mass of the building. For example in many areas the structure is designed to carry a "horizontal gravity" force. Such designs are based upon the assumption that the period of natural vibration of the structure is large compared with the typical period of the ground motion.

## **II. OBJECTIVES OF THE RESEARCH**

From the earlier studies it is observed that the optimum location of floating column in a building is not studied which may not cause any harm even in highly seismic prone areas. The prime objective of this work are:

- To compare the Nodal displacement for all the models with or without floating column.
- To study the effect of Floating Column on Building Performance subjected to Lateral Load.
- To study the response of floating columns in a multistorey building.
- To compare the maximum shear force among all the models.
- To find out the optimum location of floating column in a building frame.

## **III. LITERATURE REVIEW**

Rawale Pradnya Balaji and K. S. Upase (2022) research paper dealt with the comparative study of seismic analysis of multi-storied building with and without floating columns. The equivalent static analysis is carried out on the entire project mathematical 3D model using the software STAAD Pro V8i and the comparison of these models was presented.

There was a correlation between the height of the building and the amount of storey displacement. Every single model displacement value goes up for the floating column structures, but most noticeably for the corner floating column building. The mass of the storey may either raise or reduce the amount of storey displacement. Storey shear will be greater for lower floors than it will be for higher levels as a result of the gradual decrease in weight from lower to higher floors.

**Neha Pawar et.al (2021)** objective of the research paper was to analyze the structural irregularity considering symmetrical G+8 Structure occurring due to floating columns and also to find out the optimized solution to decrease the risk due to earthquake excitation. Finite element Based Etabs software has been used for the analysis. Response spectrum analysis was done in the software. Total ten models were considered with different conditions and their results were compared in terms of storey displacement, storey drifts, base shear and overturning moments. All results were compared with the conventional building.

Results concluded that the displacement in FC building decreases as the upper story height increases but the overturning moments are increased abruptly. In modern trends, the architectural requirements are designed so as to provide more space with less obstruction. Hence Incorporating Floating columns with the combination of various irregularity can be adopted not only to fulfil Architectural requirements but also the Structural requirements. The interior placement of floating columns reduces the seismic hazard of structure as compared to outer periphery floating columns.

# **IV. METHODOLOGY**

## Steps involved in Modelling and Analysis:

Step 1: Research paper from different authors was summarized in this section who have focused towards analyzing multi storey high rise structures considering seismic loads with different zones and soil condition

Step 2: In order to initiate the modelling of the case study, firstly there's need to initialize the model on the basis of defining display units on metric SI on region India as ETABS supports

the building codes of different nations. The steel code was considered as per IS 800:2007 and concrete design code as per IS 456:2000.

	0
	-
	0
etric SI 🗸 🗸	0
dia V	0
dian v	
800:2007 ~	0
456:2000 ×	0
	dia ~ dian ~ 800:2007 ~

Fig 3 Model Initialization

Step 3: ETABS provides the option of modelling the structure with an easy option of Quick Template where the grids can be defined in X, Y and Z direction. Here in this case, 7 bays in X and Y direction with a constant spacing of 3.5m in both X and Y direction making the model symmetrical in nature. G+10 storey structure is considered with typical storey height of 3m and Bottom storey height of 3m.

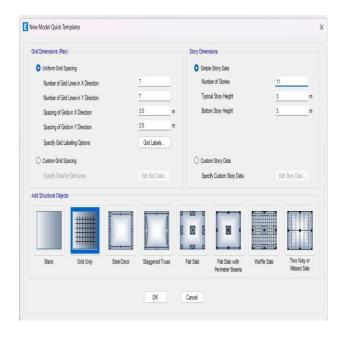


Fig 4 New Model Quick Template

Step 4: Next step is to define the material properties of concrete and steel. Here in this case study, green concrete and rebar HYSD 550 is considered and its predefined properties are available in the ETABS application.

erials	Click to:
Fe345 M30 HYSD415 Tendon	Add New Material
	Add Copy of Material
Masonry	Modify/Show Material
	Delete Material
	OK

**Fig 5 Defining Materials** 

Step 5: Defining section properties for Beam, Column. Beam size of 400x350mm, Column size of 400x400mm and Slab size of 200 mm is considered in the study.

Step 6: Assigning Fixed Support at bottom of the structure in X, Y and Z direction in both the considered cases.

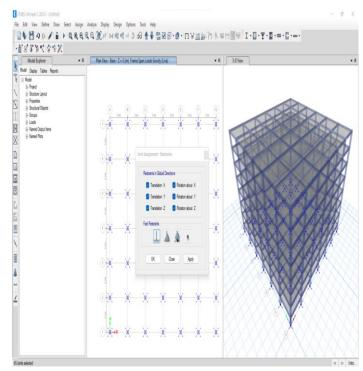
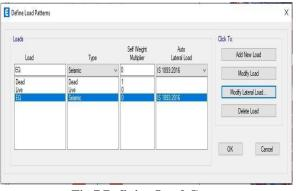


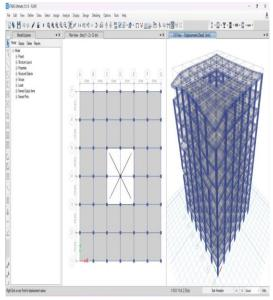
Fig 6 Assigning Fixed Support

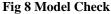
Step 7: Defining Load cases for dead load, live load and seismic analysis for X and Y Direction.

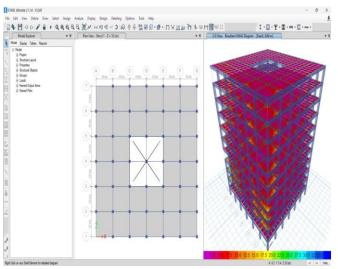


**Fig 7 Defining Load Cases** 

Step 8 Defining Seismic Loading as per IS 1893: 2016 Part I. Step 9: Conducting the model check for both the cases in ETABS and analyzing the structure for dead load, stress analysis and displacement.







**Fig 9 Stress Analysis** 

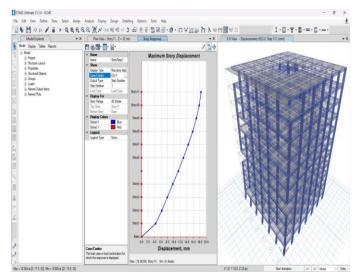
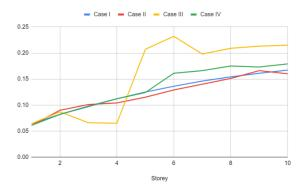


Fig 10 Storey Displacement

## V. RESULTS AND DISCUSSION

• Storey Displacement



**Fig 11 Storey Displacement** 

• Shear Force

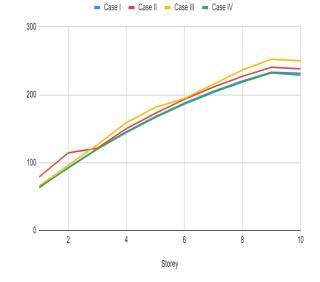


Fig 12 Shear Force in kN

## • Storey Drift

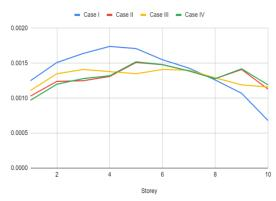


Fig 13 Storey Drift in mm

## Base Shear

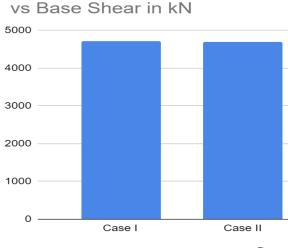


Fig 14 Base Shear in kN

## VI. CONCLUSION AND FUTURE SCOPE

This specific chapter is concerned with the remarkable outcomes of the reearch. Distinct models with Floating columns and without Floating columns for reinforced concrete structure modelled using ETABS were analyzed.

#### REFERENCES

- Saloni Korate and Dr. Valsson Varghese, [Analysis of a Structure with Floating Columns and Shear Walls], International Journal of Advanced Innovative Technology in Engineering (IJAITE), Vol.6, No.3, May 2021, ISSN: 2455-6491.
- [2] Sushil Sharma and Siddharth Pastariya, [Effect of Floating Column on Seismic Response of Multistorey Building], INTERNATIONAL JOURNAL OF

ADVANCE SCIENTIFIC RESEARCH AND ENGINEERING TRENDS, || Volume 5 || Issue 12 || December 2020 || ISSN: 2456-0774.

- [3] Waykule.S.B, Dr.C.P.Pise, C.M. Deshmukh, Y .P . Pawar, S .S Kadam and D.D.Mohite and S.V. Lale, [Comparative Study of floating column of multi storey building by using software], Int. Journal of Engineering Research and Application, ISSN : 2248-9622, Vol. 7, Issue 1, (Part -3) January 2017, pp.31-38.
- [4] Sarita Singla and Ashfi Rahman, [Effect of Floating Columns on Seismic Response of Multi-Storeyed RC Framed Buildings], International Journal of Engineering Research & Technology (IJERT) ISSN: 2278-0181 Vol. 4 Issue 06, June-2015.
- [5] Apurva M Dhasade, Krupanali S. Bhange, Pratiksha P. Jadhav, Shweta S. Patil and Pooja L. Rathod, [Seismic Analysis of Multi Storied Building with Floating Columns], International Journal of Creative Research Thoughts (IJCRT), Volume 10, Issue 7 July 2022 | ISSN: 2320-2882.
- [6] Krishna Chaitanya Lingampally and Swathi Veerupakshi,
  [Seismic Analysis and Positioning of Floating Columns in
  a Multistorey Building using ETABS], International
  Journal of Research in Engineering, Science and
  Management Volume 5, Issue 7, July 2022, ISSN : 2581-5792.
- [7] Hardik Bhensdadia and Siddharth Shah, [Pushover Analysis of RC Frame Structure with Floating Column and Soft Storey in different Earthquake Zones],

II International Journal of Research in Engineering and Base ShearTifickhology, Volume: 04 Issue: 04 | Apr-2015, ISSN: 2321-7308.

- [8] Mohd Khadeer Ahamed and Usha K N, [Seismic Analysis of Multistorey Building with different position of Floating Columns], International Research Journal of Engineering and Technology (IRJET), Volume: 07 Issue: 10 | Oct 2020, ISSN: 2395-0072.
- [9] Amit Jay Daksh, Dharmendra Singh and Dr. Sharad Kumar Soni, [Performance analysis of RCC building using floating column with different soils], Journal of Emerging Technologies and Innovative Research, September 2022, Volume 9, Issue 9, ISSN-2349-5162.
- [10] Neha Pawar, Dr Kuldeep Dabhekar, Prakash Patil, Dr Isha Khedikar and Dr Santosh Jaju, [Effect of floating columns on buildings subjected to seismic forces], International Conference on Advances in Civil Engineering (ICACE 2021).
- [11] Rawale Pradnya Balaji and K. S. Upase, [Multiple- Storey Building with and without a Floating Column: A Comparative Study], IJARIIE-ISSN(O)-2395-4396, Vol-8 Issue-4 2022.

# IJSART - Volume 10 Issue 4 – APRIL 2024

[12] Sreadha A R and C.Pany, [Seismic Study of Multistorey Building using Floating Column], International Journal of Emerging Science and Engineering (IJESE) ISSN: 2319– 6378 (Online), Volume-6 Issue-9, April 2020.